

Proposed centralisation of Health Based Places of Safety (HBPoS) in Kent and Medway and improvements to mental health urgent and emergency care pathway

HOSC feedback on the PCBC

10 May 2023



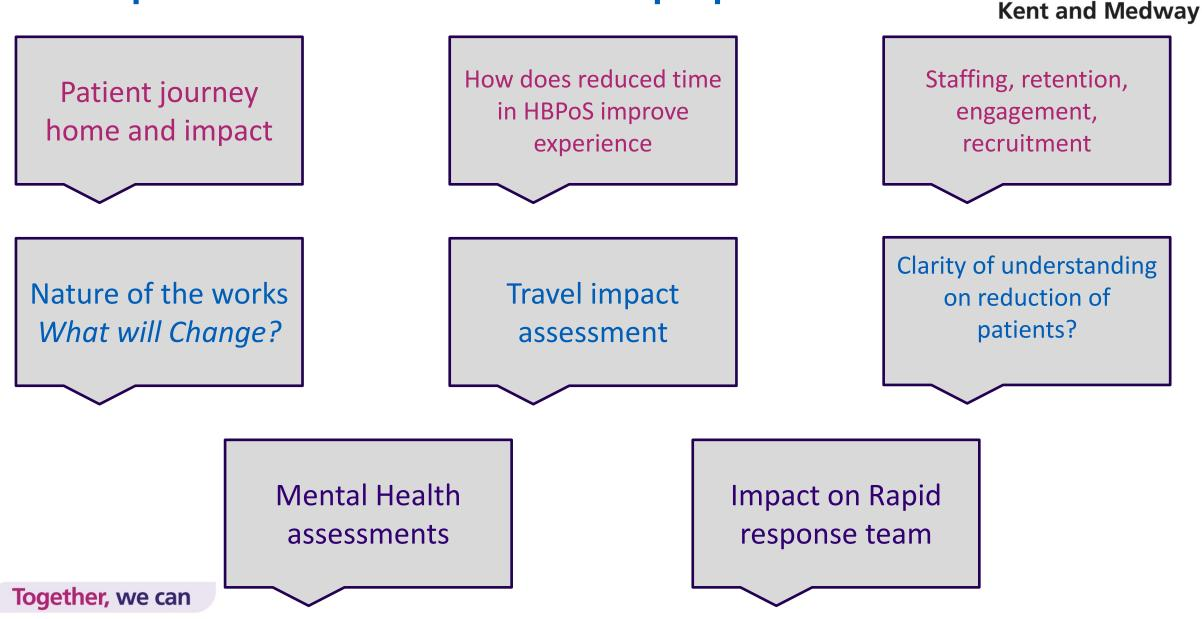
Agenda/Contents



- 1. Pre-meet HOSC concerns PCBC
- 2. Patient Journey
- 3. Staff and formal engagement
 - Staff reactions
 - Staff retention
 - Staff recruitment
 - Further staff engagement/consultation
 - Formal engagement with institutions
- 4. Improvements to the HBPoS
 - Old
 - New
 - Planning, funding & other

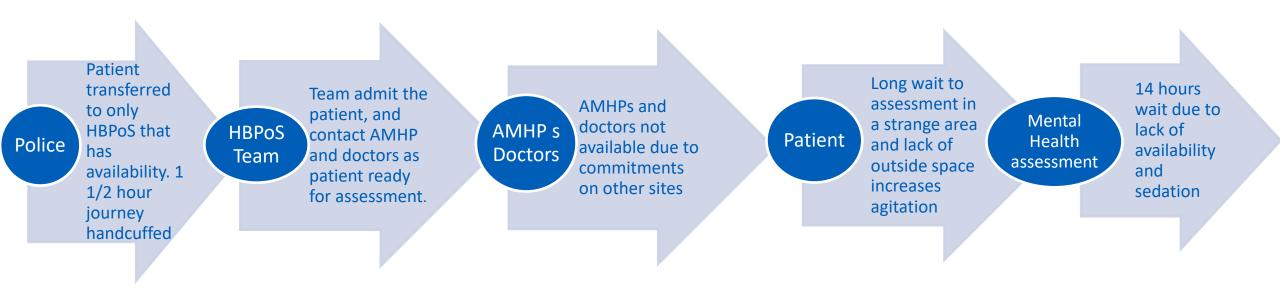
- 5. Travel Impact assessment
- 6. Reduction in numbers
 - 138 service
- 7. Mental Health assessments
 - Current
 - New
- 8. Rapid response team
- 9. Conclusion

HOSC previous concerns about the proposals



Patient Journey Current

Scenario - Following a call to the police reporting a person (Person A) screaming and shouting in Dover High Street, Person A, who appears very paranoid and agitated, is detained under Section 136 at 6pm by Kent Police.



Patient Journey Proposed impact on the patient pathway



Scenario - Following a call to the police reporting a person (Person A) screaming and shouting in Dover High Street, Person A, who appears very paranoid and agitated, is detained under Section 136 at 6pm by Kent Police.

All HBPoS located on central site, see reduction in Canterbury and Dartford patients traveling huge distances

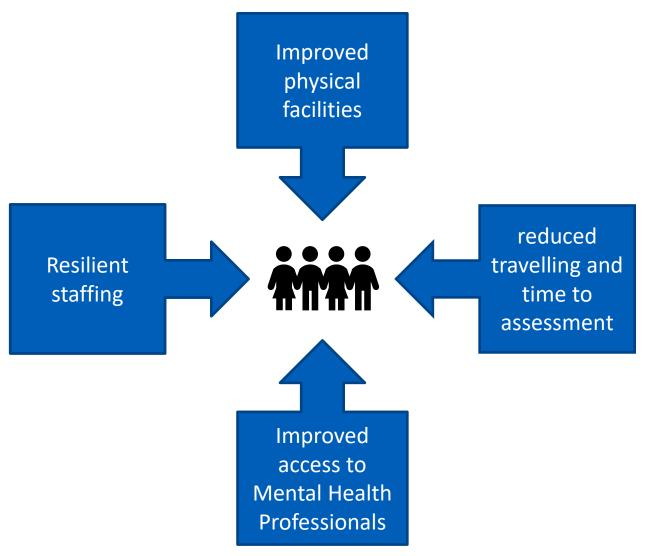
Patient admitted, No Change to the current process, although rooms are fit for purpose and patients have access to communal area and outside space.

One doctor to be assigned to the central HBPoS and AHMP's to have office on site and a reduced number of places to travel too

Due to doctor located in the HBPoS no wait for medical input, reduced pull on the AHMP's so a reduction in the time waiting for availability of AHMP. Patient has access to outdoor space

> Increased number of mental health assessments started within 4 hours. Patient informed of next steps and supported.

Proposed Improvements to the Patient Journey



Kent and Medway

Feedback from staff engagement



Staff reactions – engagement so far

Prior to the release of the public consultation the HBPoS management team ran an engagement event for staff based within the HBPoS – The feedback from the event was:



Staff information and intended future engagement





Staff Recruitment



Together, we can

Further staff engagement / consultation



□ Staff engagement

- Design development
- Pathway improvements
- Staff consultation

Formal engagement Kent and Medway Health Watch People Kent lived **Transformation partnership** Police experience Co design with lived experience experts Kent and **Early engagement Medway NHS** VCS Social Care Front line staff Partnership GPs Trust VCS **HBPoS** Patients and families/carers Engagement Maidstone MH Networks with Kent and and Institutions Medway Tunbridge GP's Wells NHS **Consultation** Trust Stakeholder briefings Public launch, website, regular updates Medway through system cascade South East NHS Coast VCS safe conversations, targeted Foundation Ambulance Trust communities Kent Medway Online survey, phone, freepost, email county council council **AMHPs**

AMHPs

Current and proposed facilities at the HBPoS

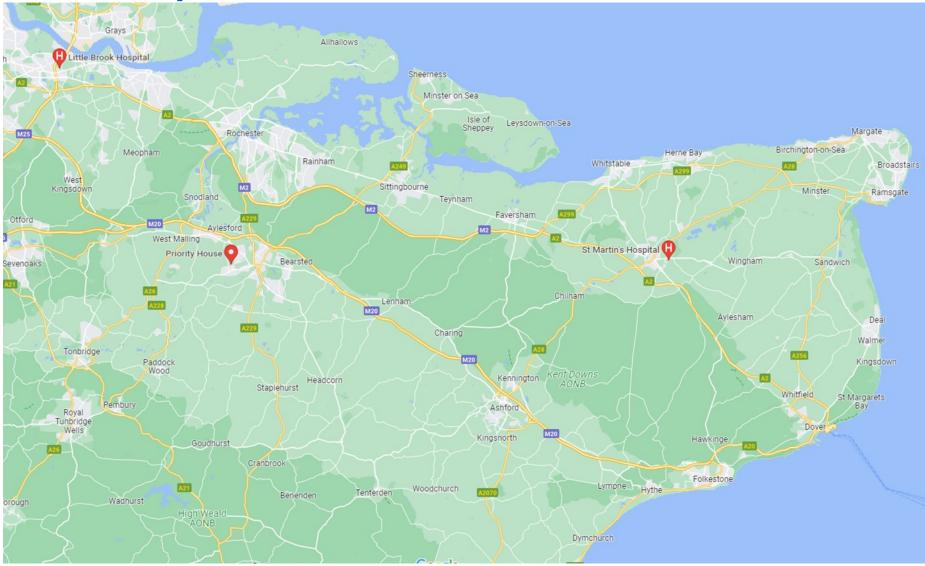


Current HBPoS facilities No access to de-escalation space No door top alarms No separate/adequate space for Mental Health assessments No isolation of services to individual suites No access to outside space Not fit for purpose, therapeutically sound or patient centred Dartford One bedroom – double as assessment room Office Canterbury Two bedrooms – double as assessment rooms Office **Maidstone** (largest current facility) Two bedrooms Seclusion space Office Lounge area/ assessment space (not private)

Proposed central HBPoS facility 5 bedrooms (one to cater for patients with disability) Ensuite facilities Office Lounge area Small kitchen area Separate private space for Mental Health assessments All patients will have access to outdoor space All suites will be able to have services individually isolated All patient access rooms will have door top alarms All patients will have access to space for de-escalation Seclusion room Lounge area Small kitchen area The space will be fit for purpose, therapeutically sound and patient centred.

Other considerations Extra office space for AMHPs

Travel Impact assessment



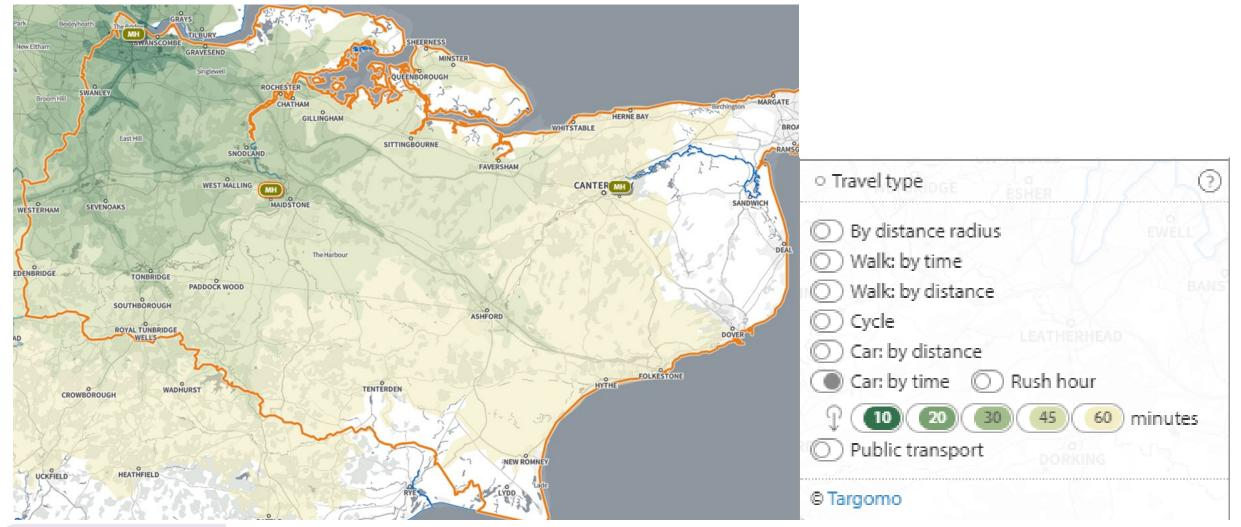
Kent and Medway

There are currently 3 HPBoS sites across Kent & Medway:

- Little brook, Dartford
- Priory House, Maidstone
- St Martins, Canterbury

Travel Impact assessment - Dartford

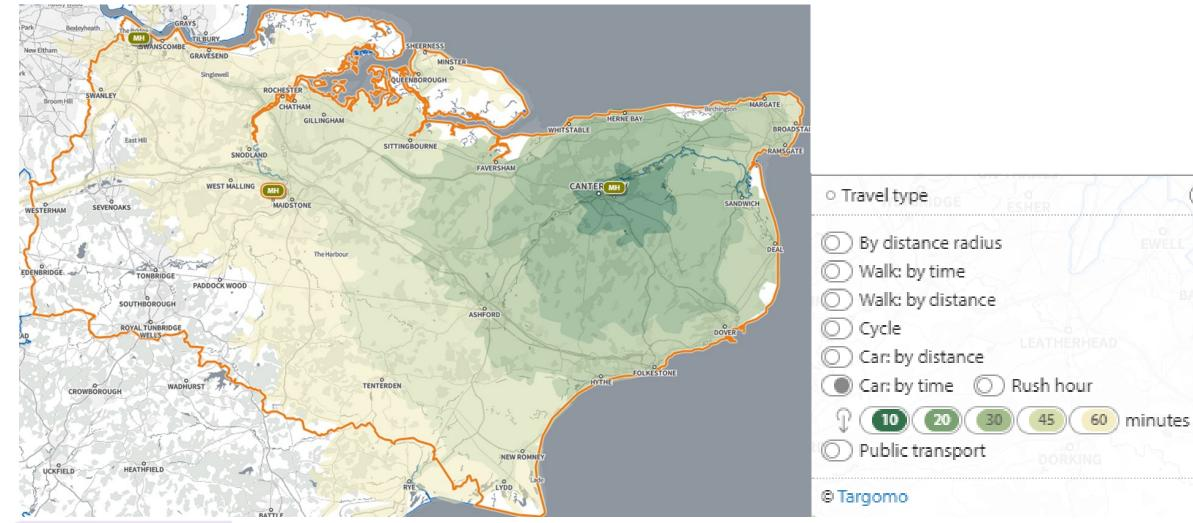




Travel Impact assessment - Canterbury

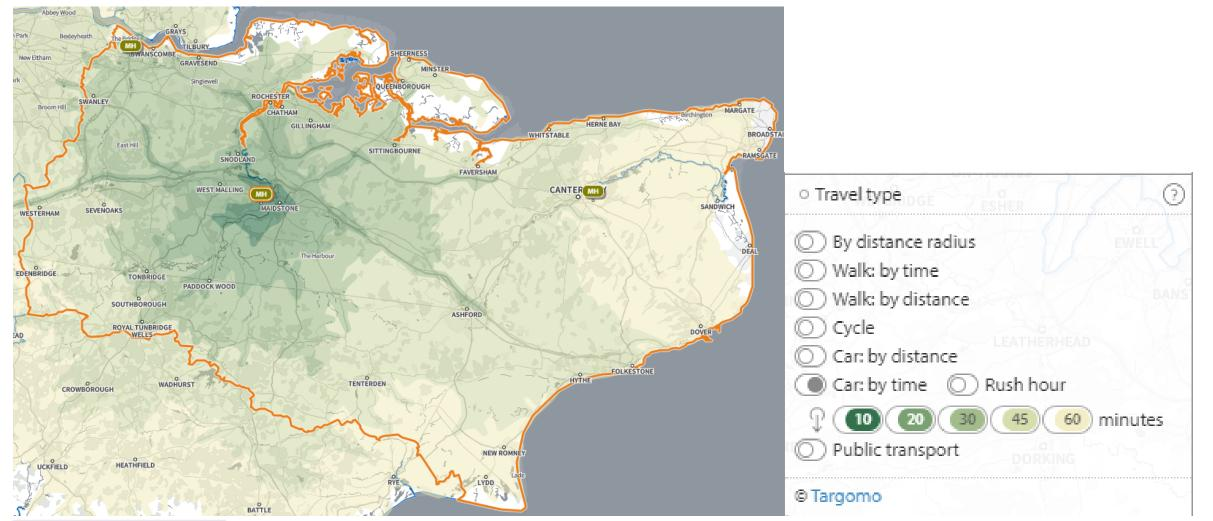


23



Travel Impact assessment - Maidstone





Travel impact assessment – current usage



Existing Delivery – patient numbers					
S136 locality of residential address	Dartford	Maidstone	Canterbury		
ASHFORD	7	18	25		
CANTERBURY AND COASTAL	9	42	34		
DARTFORD, GRAVESHAM & SWANLEY	12	29	25		
MEDWAY	18	51	64		
OUTSIDE KENT	8	24	30		
SOUTH KENT COAST	7	30	26		
SWALE	4	17	17		
THANET	14	25	24		
MAIDSTONE	3	5	10		
WEST KENT	18	56	46		
Total S136	100	297	301		

This table shows the number of patients between Dec 21 - Nov 22 from each district to the three Kent and Medway HBPoS.

Travel impact assessment – patient travel time



Travel Time Existing Sites						
	Town	Dartford	Maidstone	Canterbury		
ASHFORD	Ashford	50	32	39		
CANTERBURY AND COASTAL	Canterbury	52	43	9		
DARTFORD, GRAVESHAM & SWANLEY	Dartford	12	35	62		
MEDWAY	Gillingham	29	28	47		
OUTSIDE KENT	Southend	47	70	96		
SOUTH KENT COAST	Folkestone	62	44	35		
SWALE	Sittingbourne	39	25	40		
THANET	Margate	71	60	34		
MAIDSTONE	Maidstone	36	13	53		
WEST KENT	Sevenoaks	27	32	47		

Total Travel Time (Mins) Existing Sites					
Area	Town	Dartford	Maidstone	Canterbury	Total
ASHFORD	Ashford	350	576	975	1901
CANTERBURY AND COASTAL	Canterbury	468	1806	306	2580
DARTFORD, GRAVESHAM & SWANLEY	Dartford	144	1015	1550	2709
MEDWAY	Gillingham	522	1428	3008	4958
OUTSIDE KENT	Southend	376	1680	2880	4936
SOUTH KENT COAST	Folkestone	434	1320	910	2664
SWALE	Sittingbourne	156	425	680	1261
THANET	Margate	994	1500	816	3310
MAIDSTONE	Maidstone	108	65	530	703
WEST KENT	Sevenoaks	486	1792	2162	4440
Total					29462




Travel impact assessment – patient travel distances

Distance (Miles) Existing Sites						
	Town	Dartford	Maidstone	Canterbury		
ASHFORD	Ashford	43.8	23.7	15.5		
CANTERBURY AND COASTAL	Canterbury	43.5	30.9	1.6		
DARTFORD, GRAVESHAM & SWANLEY	Dartford	2.6	24.3	46		
MEDWAY	Gillingham	17.7	12.4	30.5		
OUTSIDE KENT	Southend	27.9	50.3	72.1		
SOUTH KENT COAST	Folkestone	57.6	37.5	17.9		
SWALE	Sittingbourne	27.8	14.7	17.9		
THANET	Margate	58.6	46	17.1		
MAIDSTONE	Maidstone	21.9	2.9	34.2		
WEST KENT	Sevenoaks	16.9	17.8	32.1		

Total Distance (Miles) Existing Sites					
Area	Town	Dartford	Maidstone	Canterbury	Total
ASHFORD	Ashford	306.6	426.6	387.5	1120.7
CANTERBURY AND COASTAL	Canterbury	391.5	1297.8	54.4	1743.7
DARTFORD, GRAVESHAM & SWANLEY	Dartford	31.2	704.7	1150	1885.9
MEDWAY	Gillingham	318.6	632.4	1952	2903
OUTSIDE KENT	Southend	223.2	1207.2	2163	3593.4
SOUTH KENT COAST	Folkestone	403.2	1125	465.4	1993.6
SWALE	Sittingbourne	111.2	249.9	304.3	665.4
THANET	Margate	820.4	1150	410.4	2380.8
MAIDSTONE	Maidstone	65.7	14.5	342	422.2
WEST KENT	Sevenoaks	304.2	996.8	1476.6	2777.6
Total					19486.3

Kent and Medway



Travel impact assessment - comparisons



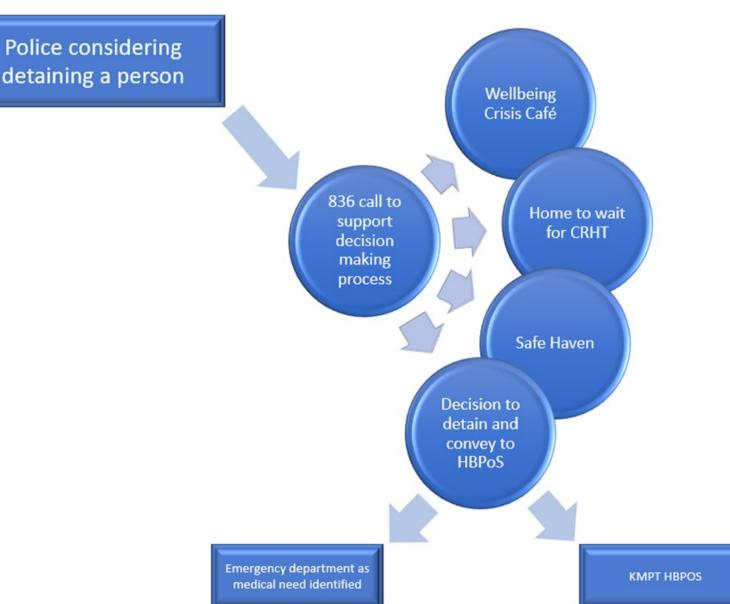
Travel Time (mins) Comparison					
Town	Current position	Proposed Centralisation	Variance		
Ashford	1901	1600	301		
Canterbury	2580	3655	-1075		
Dartford	2709	2310	399		
Gillingham	4958	3724	1234		
Southend	4936	4340	596		
Folkestone	2664	2772	-108		
Sittingbourne	1261	950	311		
Margate	3310	3780	-470		
Maidstone	703	234	469		
Sevenoaks	4440	3840	600		
Totals	29462	27205	2257		

Travel Distance (miles) comparison					
Town	Current position	Proposed Centralisation	Variance		
Ashford	1120.7	1185	-64.3		
Canterbury	1743.7	2626.5	-882.8		
Dartford	1885.9	1603.8	282.1		
Gillingham	2903	1649.2	1253.8		
Southend	3593.4	3118.6	474.8		
Folkestone	1993.6	2362.5	-368.9		
Sittingbourne	665.4	558.6	106.8		
Margate	2380.8	2898	-517.2		
Maidstone	422.2	52.2	370		
Sevenoaks	2777.6	2136	641.6		
Totals	19486.3	18190.4	1295.9		

The 836 special advice line

The total average number of detentions per annum between 2018-2021 was 1,494.

The numbers reduced in 2021 and 2022, within the last 12 rolling months Dec 21 – Nov 22 saw 697 people detain under s136 within a HBPoS within Kent and Medway. This reduction has been largely attributed to the introduction of the 836 special advice line for police officers staffed by KMPT.





Mental Health assessments



One of the main benefits from the proposal for the HBPoS is that the time to assessment for patients will be reduced. Between Dec21 and Nov22 only 5 per cent of patients received the assessment within 4 hours. This is one of the Kent and Medway Crisis Care standards and one of the objectives of the proposal is to meet these standards from the point of implementation.

Learning

Engagement & reflection Back to the drawing board Crisis Care standards to be reviewed

Changes and why Information collation Understanding the patient

Patient Impact Early patient engagement Keeping informed Better outcomes

Rapid response team



Rapid response team



5 teams across the county in the following locations:

- Dartford, Gravesham & Swanley
- Medway & Swale
- West Kent
- North East Kent
- South East Kent

Clear line of separation

Health Based Place of Safety team



Conclusion



Patients will have improved timely access to mental health professionals.

- ***** The facilities will be fit for purpose and equitable for all patients
- * A robust staffing model improving training and development of local Mental health Team
- Reduced impact on Our Partners Kent Police, South East Coast Ambulance service, NHS Acute Trusts
- An improved pathway reducing anxiety, helping de escalation
- An equitable service to all patients





Any Questions?